

# **CRYSTAL SPECIFICATION**

Manufacturer:

ECS Inc. International

Manufacturer P/N: ECS-390-CDX-2289

Customer:

Customer P/N:

Customer Approval :

ECS Inc. International Tel: (913)-782-7787 Fax: (913)-782-6991 Website: www.ecsxtal.com Sales: sales@ecsxtal.com Engineering: engineering@ecsxtal.com Date: 04-08-2022 Approved By: B. Slatten Checked By: D. Kelly

Designer: A. Anderson



Rev.	Description of Revision History	Date	Designer	Checked By
1	New Publication	04-08-2022	A. Anderson	By D. Kelly



# **CRYSTAL SPECIFICATION**

1.	Description	:	Quartz Crystal
2.	Nominal Frequency	:	39.000000 MHz
3.	Center Frequency	:	39.000000 MHz
4.	Dimension & Drawing No.	:	ECX-1637
5.	Oscillation Mode	:	Fundamental
6.	Cutting Mode	:	AT cut
7.	Packing Style	:	Tape & Reel
8.	Measurement Instrument	:	S&A 250B(Measured FL)
9.	Electrical Characteristics	:	

9. Electrical Characteristics [1] Operating Conditions :

Item	Symbol	MIN.	TYP.	MAX.	Unit	Condition
Operating Temperature Range	Topt	-40		125	°C	
Storage Temperature Range	Tstg	-40		125	°C	
Load Capacitance	CL		10		pF	
Drive Level	DL			100	μW	

[2] Frequency Stability :

Item	Symbol	MIN.	TYP.	MAX.	Unit	Condition
Tolerance	dF/Fo	-8		8	ppm	Refer to Center Frequency @25±3°C
Stability Over Temperature	dF/F25	-35		35	ppm	Refer to Operating Temperature
Aging	dF/F25	-3		3	ppm	5 Years

dF/Fo: Frequency Deviation Refer to Center Frequency

dF/F25: Frequency Deviation Refer to 25  $^\circ\text{C}$  Frequency



#### [3] Electrical Performance :

Item	Symbol	MIN.	TYP.	MAX.	Unit	Condition
Equivalent Series Resistance	ESR			35	Ω	@Series
Shunt Capacitance	C0		5		pF	
Insulation Resistance	IR	500			MΩ	@DC 100 Volt

#### 10. Marking : Laser



#### x = Variable ECS Inc. internal lot

#### 11. Remark :

\*Compliant with EU RoHS 2015/863 \* MSL 1

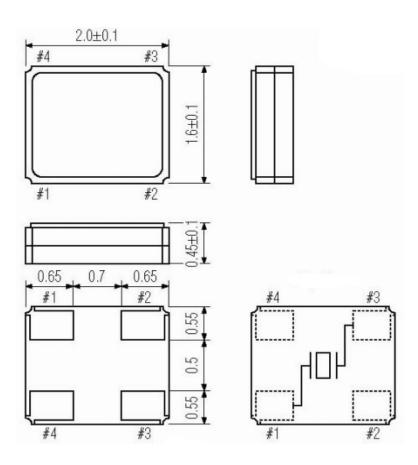
#### ∎Note

1. General cleaning solutions or ultrasonic cleaning method may be used to clean our products. However, under certain circumstances, ultrasonic cleaning machine could generate resonance at the oscillation frequency of our products and thus deteriorate the electrical characteristics in devices, and even damage the overall structure of devices. Therefore, verification test is recommended before cleaning.

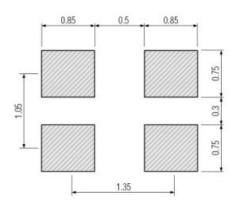
2. Avoid mounting and processing by Ultrasonic welding this method has a possibility of an excessive vibration spreading inside the crystal products and becoming the cause of characteristic deterioration and not oscillating.



Dimensions: Top, Side and Bottom View Unit: mm



Land Pattern: (Reference)





### RELIABILITY SPECIFICATION

### 1. ENVIRONMENTAL PERFORMANCE

ITEM		CONDITION					
1. HIGH TEMPERATURE	STORED AT 85±2°C FOR 1000±12H. (If Customer's temperature request i						
STORAGE	higher than the standard, Temperature test must be done for customer						
	requirements.)						
	THEN 25±2°C OVER 2H BEFORE TESTING.						
2. LOW TEMPERATURE	STORED AT -40±2°C FOR 500±12H. (If Customer's temperature request is						
STORAGE		nperature test must be done for customer					
	requirements.)						
	THEN 25±2°C OVER 2H B	EFORE TESTING.					
3. HIGH TEMP. & HUMIDITY	STORED AT $60 \pm 2^{\circ}$ C AND HUMIDITY $90 \sim 95\%$ FOR $500 \pm 12$ H.						
	THEN 25±2°C OVER 2H B	EFORE TESTING.					
4. TEMPERATURE CYCLE	THE CRYSTAL UNIT SHALL BE SUBJECTED TO 1000 SUCCESSIVE						
	CHANGE OF TEMPERAT	URE CYCLES, THEN 25 $\pm 2^{\circ}$ C OVER 2 H					
	BEFORE TESTING, EACH	CYCLE AS BELLOW :					
	TEMPERATURE	DURATION					
	140+0/-6°C	$30 \pm 3$ MINUTES					
	$2.25^{\circ}C \pm 2^{\circ}C$	2~3 MINUTES					
	3. 125+4/-0°C	30 ±3 MINUTES					
	$4.25^{\circ}C \pm 2^{\circ}C$	2~3 MINUTES					

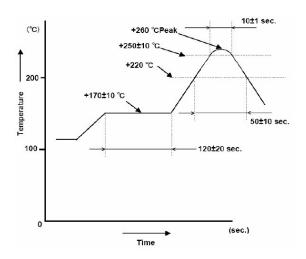
#### 2. MECHANICAL PERFORMANCE

CONDITION
THE LEAD IS IMMERSED IN A 260 $\pm$ 5°C SOLDER BATH WITHIN
2±0.6 SECONDS.
REFLOW CHART AS ATTACH SHEET. TWICE PASS.
FREE DROPPING FROM 75 cm HEIGHT 3 TIMES ON A HARD
WOODEN BOARD.
FREQUENCY: 10~55Hz,
AMPLITUDE (TOTAL EXCURSION) : $1.5$ mm $\pm$ 15%,
SWEEP TIME : 1MIN, 3 DIRECTION(X, Y, Z) EACH FOR 2 Hrs.
STANDARD SAMPLE FOR AUTOMATIC GROSS LEAK DETECTOR,
TEST PRESSURE: 0.2 Mpa
HELIUM BOMBING 5.0~5.5 Kgf / cm <sup>2</sup>
FOR 2 HOURS.



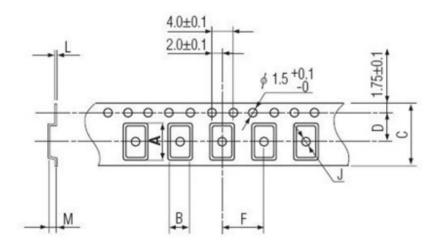
11. TERMINAL STRENGTH	SHALL BE PRESSURIZED AT A SPEED OF APPROX.0.5mm/sec IN THE DIRECTION INDICATED BY THE ARROW UNTIL THE BENDING WIDTH REACHES 3mm AND HELD FOR 5 SECONDS.
12. STICKING TENDENCY	A R0.5 JIG SHALL BE USED TO APPLY A 10N DEAD LOAD IN THE DIRECTION INDICATED BY THE ARROW TO THE ELEMENT AND RETAIN IT FOR 10 SECONDS.
13. ELEMENT ASSEMBLY STRENGTH	A R0.5 PRESSURIZED BAR SHALL BE USED TO APPLY A 10N LOAD IN THE CENTER OF ELEMENT AND RETAIN IT FOR 10 SECONDS.

## ► SUGGESTED REFLOW PROFILE





PACKING
Unit: mm
1. CARRIER TYPE



А	В	С	D	F	J	L	М	Reel Dia.	Qty/Reel
2.25	1.85	8.0	3.5	4.0	1.0	0.25	0.65	180	3000